# Assessment Measures and Outcomes for Computer Graphics Programs

# Joy L. Colwell, Jana Whittington, James Higley

## **Purdue University Calumet**

### Abstract

Computer graphics is a fast growing field of study, which has many variable course offerings to accommodate the ever-changing technology. The differences and ambiguities in course names and degree offerings can best be explained and quantified through assessment measures. The assessment measures identify the scope of each assignment and course and identify program and department learning objectives and outcomes, and show how they are related to each other. Assessment measures also set the stage for future accreditation of a computer graphics program. This paper will discuss how to begin the assessment process for the program as a whole, and how to facilitate and use course embedded assessments within a computer graphics program and within supporting courses in other disciplines. By having a plan and a template of assessment measurement for faculty, beginning course-embedded assessments becomes an easier task for the busy faculty and will greatly improve the continuity of course offerings within the ever changing computer graphics field.

### Background

Purdue University Calumet (PUC) is a regional campus of Purdue University located in northwest Indiana. It is primarily a commuter campus, and serves just over 9,000 students. PUC started a program in Computer Graphics Technology (CGT) in the Fall 2000 semester. The course curriculum development was influenced by existing successful course offerings within the Purdue system, by nationally known universities, and by regional job demands, as well as international considerations. Figures 1 and 2 show the growth in credit hours and the increase in students in the CGT program between 2001 and 2004. In the space of a few years, laboratories were built, faculty hired, and many new courses developed to meet this demand. In the face of all this growth, and the number of changes that were occurring, faculty knew that an effective assessment and evaluation system would be required to insure that changes were in fact improving the program. The Engineering Technology and Organizational Leadership and Supervision programs have had some measurable success with the implementation of course embedded assessment both in the class room and online [1]. Both of those programs provide supporting courses for CGT. The assessment model offered in this paper is adapted from those programs and applied to the expanding and everchanging field of Computer Graphics and CGT. The assessment measures identify the scope of each assignment, course, program and department learning objective and outcome, and show how they are related to each other. The remainder of this paper describes the process used to create these assessment measures and provides suggestions for implementation.

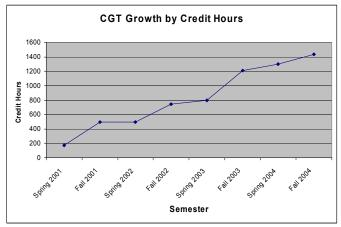


Figure 1 – Credit Hour Growth

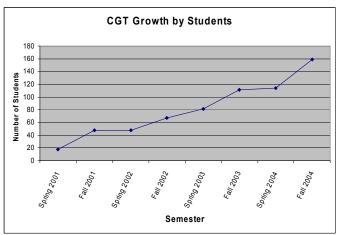


Figure 2 – Number of Students

Starting an Assessment Program

Overall, computer technology related programs in the field of industrial technology represent a rapidly emerging area of study [2]. Rapidly emerging programs must be continuously assessed and monitored to make certain that they are academically appropriate, differentiated from other computer-related programs, and are meeting the needs and expectations of key stakeholders [2].

The cited paper reviews industrial technology, but its observations can be applied to the emerging focus of computer graphics technology as well. Such programs often consider Accreditation Board for Engineering and Technology (ABET) or National Association of Industrial Technology (NAIT) accreditation. Both ABET and NAIT require assessment data. ABET particularly requires outcomes based assessment data [5].

Assessment is authentic when we directly examine student performance on worthy intellectual tasks [3]. Authentic assessments achieve validity and reliability by emphasizing and standardizing the appropriate criteria for scoring varied products—not one-right-answer tests. Authentic tasks involve "ill-structured" challenges, which mirror real life challenges [3]. Performance assessment is a recognized method of classroom assessment in Science, Technology, Engineering and Math, (STEM) [4]. Performance assessment can mirror the ill-structured real life challenges of authentic assessment.

To acquire course consistency throughout a program it is imperative to develop comprehensive program-wide assessment tools. The objectives are to develop learning-outcome-based assessment tools and adapt them for the use of a specific CGT program. These learning outcome-based tools are then built into a comprehensive program assessment, which ultimately forms the basis of accreditation for a program. This task can be daunting to new and existing CGT programs, and needs to be implemented in a way that all faculty can easily understand and perform. Providing a platform where all faculty have input within their charge courses is important, but consistency within the overall evaluation process is also essential. To obtain the commitment of all faculty it is best to start out with a designated number of courses within various levels of the degree and create a "project team". For example: in a CGT bachelor's degree program, develop six performance assessments (critiques) and rubrics, two in each of three successive courses within the program.

This approach uses six flexible, adaptable assessment tools, consisting of a critique and rubric for two projects in each of three successive courses. The project team produces valid, reliable assessment tools in the form of performance assessment based critiques and rubrics which document student learning. The team documents the validity and reliability of the developed assessment tools, in a way appropriate for this type of assessment tool, and also prepares all necessary documentation to prepare other faculty to use the assessment tools in a responsible manner. The team contributes to the literature on assessment practices, which is then disseminated to all program faculty for use in their target courses.

For example, in order to develop learning outcomes based assessments for a cutting edge CG or CGT program, the following could be accomplished over a three-year period:

- 1. Create a classroom environment that incorporates cooperative or clustered learning and experimentation by students;
- 2. Create a structured critique process based on performance assessment for CG, developing a rubric for the critique which takes into account program objectives and which documents student learning; and,
- 3. Eventual integration of the critique-based learning outcome assessment into the program assessment for eventual accreditation.

The CGT program at PUC is currently in year one of the three year process described above. PUC's initial example of this process was to create an integrated set of rubrics for a mid-semester and a final project in each class (total of six critiques and rubrics) for the following courses: CGT 111, CGT 211, and CGT 346 (see course descriptions and sample rubric below). The rubrics and assessment tools will document progressive student learning throughout the program. The rubric and critique method could be adapted to any CG program by choosing an entry-level course, a mid key course and a comprehensive course that incorporates and builds on the previous two course levels.

To further explain the above example, the critique and rubric would be created for the following courses, for a mid-semester and a final project in each class (total of six critiques and rubrics):

CGT 111: **Design for Communication and Visualization:** An introductory design course for computer graphics majors. Students develop an understanding of the basic design elements, principles of composition and typography through exercises and projects. The focus is on visuals thinking, exploring the relationship between type and image, and developing multiple design solutions to a given problem.

CGT 211: **Raster Imaging For Computer Graphics:** Digital images are produced using a variety of computer technologies focusing on raster imaging and process. Advanced color theory, surface rendering, and light control are emphasized in relation to technical illustration, hardware characteristics, and software capabilities.

CGT 346: **Digital Video And Audio:** Covers the use of digital technologies for video and audio focused on raster imaging, vector imaging, design, composition, motion graphics, multimedia, hypermedia and animation. Students examine the methods of creating, sampling and storing digital audio and the constraints placed on these media assets when used for media based products. Emphasis is placed upon the technology of digital video and audio including formats, data rates, compressors, and the advantages and disadvantages of the different technologies.

The third course, CGT 346, incorporates learning from the CGT 111 and CGT 211 into new concepts, thus building on previous learning based outcomes and

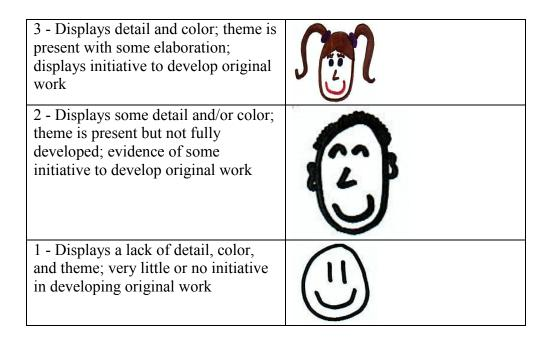
creating further assessment measures for all courses. Because the courses are sequential levels in the program, the critiques and rubrics will document progressive student learning within the program. The performance assessment critiques and rubrics will be linked to course objectives for each course, and also to overall program objectives.

Rubrics (or "scoring tools") are a way of describing evaluation criteria (or "grading standards") based on the expected outcomes and performances of students [6]. Typically, rubrics are used in scoring or grading written assignments or oral presentations; however, they may be used to score any form of student performance [6]. Each rubric consists of a set of scoring criteria and point values associated with these criteria. In most rubrics the criteria are grouped into categories so the instructor and the student can discriminate among the categories by level of performance [6]. In classroom use, the rubric provides an "objective" external standard against which student performance may be compared [6]. Students learn to communicate about science or the relevant subject matter in a variety of ways and especially improve their writing skills. The quality of students' reasoning and logic increases. Instructors gather a variety of data about students' understanding and performance [6]. Rubrics are most effective when we practice using them with our students over and over again. Developing effective rubrics requires revision based on feedback from students: the best rubrics are products of an iterative effort [6].

Objectives written for rubrics should describe measurable student outcomes [7]. When the goals and objectives of the assessment are focused upon complex learning outcomes, a performance assessment is likely to be appropriate [7]. Performance assessments require students to demonstrate the application of knowledge to a particular context [7]. Through observation or analysis of a student's response, the teacher can determine what the student knows and does not know and what misconceptions the student might hold with respect to the purpose of the assessment [7]. Scoring rubrics are one method, which may be used to evaluate students' responses to performance assessments [7]. Rubrics may be either analytic or holistic [7]. Analytic scoring rubrics divide a performance into separate facets and each facet is evaluated using a separate scale [7]. Holistic scoring rubrics use a single scale to evaluate a larger process. In a holistic scoring rubric, all of the facets that make up a task are evaluated in combination [7].

Figure 3: Sample scoring rubric taken from Encyclopedia of Educational Technology [8]

HAPPY FACE QUALITY	EXAMPLE
4 - Displays amazing detail and color; highly elaborate theme; unique and original	000



Sample critique questions for the assessment of projects are contained in Table 1 below.

These questions relate to midterm and final projects in the course CGT 211 mentioned above. The tables which follow contain follow up questions for the critiques for later in the semester. These critique questions were developed by J. Whittington for use in her CGT courses [11].

# Table 1: Sample critique questions

# Critique assessment

The following are general assessment questions an instructor might ask.

• What do you (the student) feel was your most successful concept of this project?

• What was the most challenging but rewarding part of the project?

• Was there a particular required concept or technical skill that you feel was not relevant to this project?

In the latter part of the semester the instructor may ask for more course assessment type feedback.

 Table 2: Course assessment critique questions

Course Assessment critique questions

• Did any project relate directly to another course you have taken or are currently taking? Were the objectives of the projects helpful in other courses?

• What aspects of a specific project helped you at work or in another course?

• Were there any technical skills you felt you needed to complete the assignment?

• Are there any projects in this course that helped you accomplish a goal at your present place of employment?

• As a result of what you have learned in this project is there another new concept you would like to learn to build your skills?

Table 3 contains questions which are student-focused.

Table 3: Student focused critique questions
As you (the student) are working ask yourself these questions about your design

. .

• Does the project have a focal point?

• Where does the eye go at first glance?

- Does the eye move to a secondary position?
- How do the hues and textures effect the overall composition?
- What is the prominent color composition?
- What are the prominent shapes?
- What makes the design interesting?
- What gives the design unity?
- Does it have rhythm and balance?

Tracking Assessment Results

In the fall 2002 semester, PUC began a trial of online course assessment tools using the survey function in Blackboard. Blackboard is software used for online teaching and learning within campus communities. With the Blackboard survey feature, the instructor knows if a student has taken the assessment, but all student answers are grouped together so individual student responses remain anonymous. This tool is broken down into four parts: Student Self-assessment, Program, Course Management, and Course Objectives. Although much modified, it is based on the work of Land and Hager [9]. The course assessment tool is part of a larger project to perform integrated, on-line assessment of all courses in the Manufacturing Engineering Technology and Supervision (METS) Department.

To compare the instructor's assessment of the course with the students', an Excel spreadsheet consisting of three parts has been developed to track the data. Much research on course assessment tools of this type is available [10], and this is among the simpler types. The authors intentionally created a simple form because these forms must be generated for many courses at the same time, and the faculty felt a short, simple form would be the best place to start. These forms have been refined and continuously improved for the past three years.

Part 1, shown in Table 4, lists the scores from specific assignments that the instructor uses to measure each course objective. The students' evaluation of how well they felt the course met each objective is listed as well. Part 2, shown in Table 5, lists the students' perception of how well the course met the ABET a-k criterion. The last part, shown in Table 6, provides a place for the instructor to record course changes and improvements. The METS Department plans on having similar forms for each course and then linking the data to the web page for each course. This will provide a convenient method for storing course data and making it easily available to instructors and ABET teams.

A sample Excel spreadsheet with the most recent three page assessment form is available at:

/http://technology.calumet.purdue.edu/met/abet/METbachelor/METCours eupdateandassessmentformsampleDecember2004.xls

A sample course with assessment data is available at:

http://technology.calumet.purdue.edu/cgt/cgt116/index.html

and then clicking on "Course Assessment Data."

Conclusions

The information in Tables 4-6 above is gathered for all courses supporting the CGT program in the Engineering Technology and Organizational Leadership and Supervision programs. Table 7 is a blank template for others to use. Other templates are available at the websites listed above. The rubrics and critiques will be developed and refined for the CGT program courses, and can be further developed and refined as assessment tools in other CG/CGT courses. The critiques and rubrics lend themselves to flexibility, a requirement in a rapidly evolving field like CG. These assessment measures can help track the changes in and improvement in the program, and also form the basis for an eventual accreditation effort.

	THEOD			<u>&gt;[v :</u>				A		1				
	Cellic	COLITIO GEOMETRE MODELLE MODELLE DALLA COMMUNICATION & COMMUNICATION – INSTRUCTOR AND STRUCTURE ODJECTIVE ASSESSMENT	zauon & comm	umcauo	on – instructor a	onic pu	ient course or	Jecuve A	SSessine	=				
Semester: 5	Semester: Spring 2004				Instructor: Rickerson/Higley	Rickerse	on/Higley							
			Cou	urse Embe	Course Embedded Assessment of Student Performance	f Student	Performance				Student F	Student Evaluation (%)	(%)	
Course Ohiective	Sunnorted Criterion	Sunnorfed Related Outcome	Assessment Tool 1	Score	Assessment Tool 2	Score	Assessment Tool 3	Score	R.	9	v	d	٧V	Comnosite
1. To understand the primary differences	a	1.1 Technical Proficiency												
between wireframe, surface, and solid modeling and their application to various	cũ		Week 5 Team	89	Week 6 Team	89			47	34	9	3	6	4.0
communicative problems and tasks.			manngreev		mannificery									
2. To develop 3D spatial environment	a	1.4 Open-ended Problems												
understanding and mental visualization ability.	q	2.3 Project Management	Lab Assignment 1	89	Lab Assignment 2	96	Group Project	89	38	50	9	0	9	4.1
	сŋ	2.4 Self-Learning												
3. To develop an understanding of 2D	a	1.1 Technical Proficiency												
and the geometric entries and their application.	q		Week 4 Team Assignment	87	Week 5 Team Assignment	89			38	44	12	0	3	4.1
			)		)									
4. To achieve competence in utilizing	a	1.1 Technical Proficiency a, b,c, d, f												
CAL tools to develop writerrame, surface, and solid models through demonstrations,	p	1.3 Computer Applications	Inventor Lessons	80	Midterm Practical	89			53	22	19	0	9	4.2
assignments, tutorials and practical examinations.	ac	2.4 Self-Learning												
5. To develop an appreciation for	60	1.1 Technical Proficiency a, b,c,d,f												
graphics as a communication medium in various application areas through			Midterm Written	83	Final	84			31	50	12	0	9	4.0
demonstrations and assignments.														
Instructor Comments for needed changes: This class went well with the objectives covered appropriately.	This class went well with	the objectives covered appropriately.								Z	Jumber of r	Number of responses: 32	2	

Table 4 - Course Objective Assessment

Session 3238

ABET Criterion Assessment d ABET Criterion Satisfied:	a,b,d,g	cct jc Inn	1 111/11667	100	
S	emester:	Spring 0 <sup>,</sup>	4		
		Student Evs	aluation (%)		
Е	G	Α	d	NA	Composite
34	31	16	0	19	3.6
22	25	19	0	31	3.0
16	31	16	0	34	2.9
34	44	12	0	6	3.9
50	38	6	3	3	4.3
41	31	16	0	12	3.9
38	31	22	0	6	3.9
44	28	3	0	25	3.7
25	28	9	3	34	3.0
25	31	3	3	38	3.0
41	38	12	0	6	4.0
Image: Signal state sta		ABET Criterion Assessment         ABET Criterion Satisfied: a,b,d,g         Semester:         nowledge, techniques, skills,       34       31         Semester:         nowledge, techniques, skills,       34       31         weeknology discipline can be       34       31         urrent knowledge and adapt to       22       25         ineering, and technology can be       22       25         urrent knowledge and adapt to       34       31         urrent knowledge and interpret       16       31         reativity in the design of       22       25       25         reativity in the design of       34       44       44         oran be rated as,       34       41       31         oran berated as,       and solve technical       41       38       31         oreeed for, and an ability to       44       25 <td><b>ABET Criterion Assessment ABET Criterion Assessment Instructor: Rickerson/Higley Criteria Criteria Criteria Semester: Spring 04 Student Eva Criteria Criteria Semester: Spring 04 Criteria Semester: Spring 04 Criteria Criteria Criteria Semester: Spring 04 Semester: Spring 04 Criteria Semester: Spring 04 Criteria Semester: Spring 04 Criteria Semester: Spring 04 As a result of this course, my ability to curret, analyse, and technology can be <b>2 Semester: Spring 04 Semester: Spring 04 Semester: Spring 04 Semester: Spring 04 Semester: Spring 04</b></b></td> <td>mentsfied: a,b,d,gSemester: Spring 04Semester: Spring 04GGGG311603116031160311603116031220312203123331313313133133438120</td> <td><math display="block">\begin{array}{ c c c c c c c c c c c c c c c c c c c</math></td>	<b>ABET Criterion Assessment ABET Criterion Assessment Instructor: Rickerson/Higley Criteria Criteria Criteria Semester: Spring 04 Student Eva Criteria Criteria Semester: Spring 04 Criteria Semester: Spring 04 Criteria Criteria Criteria Semester: Spring 04 Semester: Spring 04 Criteria Semester: Spring 04 Criteria Semester: Spring 04 Criteria Semester: Spring 04 As a result of this course, my ability to curret, analyse, and technology can be <b>2 Semester: Spring 04 Semester: Spring 04 Semester: Spring 04 Semester: Spring 04 Semester: Spring 04</b></b>	mentsfied: a,b,d,gSemester: Spring 04Semester: Spring 04GGGG311603116031160311603116031220312203123331313313133133438120	$\begin{array}{ c c c c c c c c c c c c c c c c c c c$

Table 5 - ABET Criterion Assessment

Proceedings of the 2005 American Society for Engineering Education Annual Conference & Exposition @ 2005, American Society for Engineering Education

	Table 6 - Course Update Form	se Update Form	
	CGT116 Instructor Update Information	Update Information	
Date Submitted: 05-12-04		Date to be Reviewed: 08-23-04	
Responsible faculty for the review: Rickerson	ew: Rickerson		
	Type of	Type of Update	
New Edition of the Text	New Text Adopted	New Software	<ul> <li>Teaching Method</li> </ul>
New Laboratory Equipment	Lab Material Update	J Teaching Initiative	<ul> <li>✓ Other</li> </ul>
Description of Condition Prior to / After Update: Rick Rickerson and Jim Higley each taught this groups pick topics, and it went well. There was	Description of Condition Prior to / After Update: Rick Rickerson and Jim Higley each taught this course this semester, and all data is pooled. We tried modifying the class project to have the individual groups pick topics, and it went well. There was a good variety of projects. We'll do this again next semester.	is course this semester, and all data is pooled. We tried modifying the a good variety of projects. We'll do this again next semester.	e class project to have the individual
Assessment Method Used to Evaluate Short or Long Term Results:	te Short or Long Term Results:		

Session 3238

# Table 7 Sample Blank Template

	1													
			Composite	#VALUE!	0.0		0.0		0.0		0.0		0.0	
		(%)	VN											
		Student Evaluation (%)	P											esponses:
		Student E	V											Number of responses:
			G											 Z
			Е											
ment			Score (%)											
ve Assess			0 ool 3											
Objectiv		Performan	Assessment Tool 3											
at Course		f Student ]	Score (%)											
nd Studer	Instructor:	Course Embedded Assessment of Student Performance	Assessment Tool 2											
ructor an	Ins	bedded As	Assessm											
ool Š Inst		Course Em	Score 1 (%)											
Assessment T			Assessment Tool 1											
(Course Name/Number) Course Assessment Tool Š Instructor and Student Course Objective Assessment	2		Supported Criterion Supported Related Outcome											
	Semester: Fall 2002		Support											nges:
	Sem		Course Objective											Instructor Comments for needed changes:

Proceedings of the 2005 American Society for Engineering Education Annual Conference & Exposition © 2005, American Society for Engineering Education

### Bibliography

[1] Colwell, J., Whittington, J., Higley, J, "Tools for Using Course-Embedded Assessment to Validate Program Outcomes and Course Objectives," 2004 ASEE Annual Conference, Salt Lake City.

[2] Brown, Dan, Custer, Rodney, and Schmidt, Klaus (2004) A National Benchmark Study of Computer Technology Related Programs in Industrial Technology in Journal of Industrial Technology Volume 20 Number 4

[3] Wiggins, Grant (1990) The case for authentic assessment. Practical Assessment, Research & Evaluation, 2(2)

[4] Slater, Timothy F. Classroom Assessment Techniques Performance Assessment http://flaguide.org/cat/perfass/perfass1.php

[5] ABET Technology Accreditation Commission Criteria for Accrediting Engineering Technology Programs November 1, 2003

[6] Ebert-May, Diane. Classroom Assessment Techniques Scoring Rubrics <u>http://flaguide.org/cat/rubrics/rubrics1.php</u>

[7] Moskal, Barbara M. (2003) Recommendations for developing classroom performance assessments and scoring rubrics. Practical Assessment, Research & Evaluation 8 (14)

[8] Schafer, Lisa (1999-2004) Rubrics in the Encyclopedia of Educational Technology, Bob Hoffman Editor (San Diego State University) <u>http://coe.sdsu.edu/eet/Articles/rubrics/index.htm</u>

[9] Land, R. and Hager, W., 2002, "Pilot Survey: Graduate Satisfaction with ET Education at Penn State," *Proceedings of the 2002 ASEE Annual Conference*, Montreal, June 16-19.

[10] Henderson, B., Jeruzal, C., Pourmovahed, A., 2002, "Assessment of Student Cognitive Development in the Energy Systems Laboratory," *Proceedings of the 2002 ASEE Annual Conference*, Montreal, June 16-19.

[11]Whittington, Jana (2004) Education: The Process of Effective Critiques (Computer Graphics Journal Number 28, pages 401-407)

### **Biographical Information**

JOY L. COLWELL is an Assistant Professor in Organizational Leadership and Supervision at Purdue University Calumet in Hammond, Indiana. She teaches courses in conflict management, personnel law, and creativity and problem solving, and has been teaching online courses for over five years. She regularly provides training in negotiation and mediation.

JANA WHITTINGTON is an Assistant Professor of Computer Graphics Technology at Purdue University Calumet. She has taught a variety of higher education courses including graphic design, computer graphics, web design, motion graphics, digital photography, illustration, animation, video editing, and studio art.

JAMES B. HIGLEY, P.E. holds the rank of Professor of Mechanical Engineering Technology at Purdue University Calumet. He is responsible for coordinating the Mechanical Engineering Technology program, as well as teaching

courses in parametric modeling; integrated design, analysis & manufacturing; manufacturing processes; and thermodynamics. He holds Bachelor and Masters Degrees in Mechanical Engineering from Purdue University.